

Quick Start Guide

PG-IRT1603

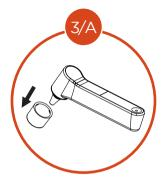
Infrared Ear/Forehead Thermometer



Unpack thermometer and insert batteries



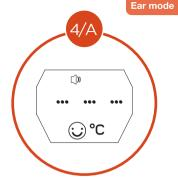
Condition the thermometer at room temperature for 30 minutes before using devices for the first time



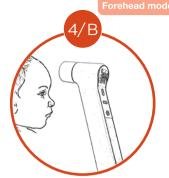
Turn on device, remove cap and thermometer will switch to ear mode automatically and **9** will be shown on screen.



Insert thermometer correctly into ear depending on age, and press I for measurement.



Keep cap on probe and turn on with @symbol.



Point the thermometer to forehead O-5mm away from skin surface and press ↓

Forehead mode



Keep the cap on and press and hold ① for 6 seconds for object mode then press 🌡 for measurement



Point thermometer to object 1-5mm away and press for measurement





for more information visit : kinetikwellbeing.com